

















DK-01/1-D15

Swivel Joint (rotating head joint) Type DK-01

DN 8 - DN 50



Rotating head joint

Structure

- ☐ stator (outer part) and rotor (inner part) joined by a single-row ball
- \square for-life lubrication provided in the factory
- ☐ female thread according to ISO 7-1 (DIN 2999)

Materials

Basic unit with threaded connection
1.7225
1.4571

Standard sealings

☐ PTFE-Compounddichtung

Special sealings

- \square additional inner sealing for heavily polluted media
- \square medium sealings for oxygen, steam and food products

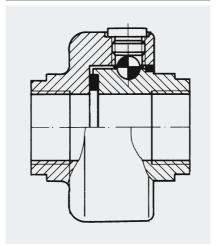
Pressure rating

- □ PN 100 (1.7225)
- □ PN 40 (1.4571)

Surface protection

- ☐ Gas nitration
- ☐ Corrosion-protection primer

Design



Type DK-01 with one-row ball bearing

Dimensions

DN 8 to DN 50

Notes

General technical instructions must be observed. Subject to technical alterations and fluctuations caused by the production process.

Number of revolutions for swivel and rotation movements \leq 10 rpm.

Swivel movements in several planes see catalogue page 5/5.

Sets of sealings and balls available individually as spare parts.

Application

- for liquid or gaseous media at high temperatures and pressures
- for slow swivel and rotation movements through 360°
- fast installation with threaded connection
- for rough operating conditions ■ in hydraulic flow pipes ■ at roll stands
- **■** for installation in flexible pipeline systems, for conveying media from a fixed point to any required flexible point
 - **■** filling systems

■ at hose drums

- loading and swivel arms
- **■** pipe joint shears
- use at test facilities
- special designs suitable for food products







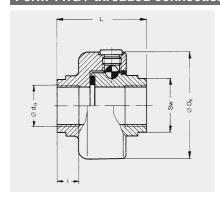






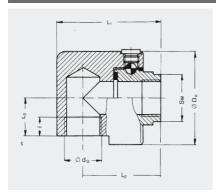
DK-01/2-D15

Form 11IG / threaded connection



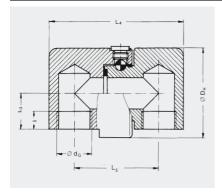
DN	ø d _G Zoll		i mm	ø D _k mm	S _w mm	L mm	weight approx. kg
8	Rp	1/4"	12	72	32	78	1.2
10	Rp	3/8"	12	72	32	78	1.2
15	Rp	1/2"	14	72	32	78	1.3
20	Rp	3/4"	16	72	32	78	1.3
25	Rp	1"	18	78	41	85	1.6
32	Rp	1 1/4"	20	88	55	85	2.2
40	Rp	1 1/2"	22	96	60	90	2.2
50	Rp	2"	24	118	70	100	4.1

Form 12IG / threaded connection



DN		d _G Zoll	i mm	ø D _k mm	S _w mm	L ₁ mm	L ₂ mm	L ₃ mm	weight approx.
8	Rp	1/4"	12	72	32	92	75	30	1.8
10	Rp	3/8"	12	72	32	92	75	30	1.85
15	Rp	1/2"	14	72	32	92	75	30	1.9
20	Rp	3/4"	16	72	32	92	75	30	2.0
25	Rp	1"	18	78	41	107	85	32	2.6
32	Rp ·	1 1/4"	20	88	55	115	90	33	3.5
40	Rp ·	1 1/2"	22	96	60	132	100	35	4.3
50	Rp	2"	24	118	70	150	110	42	7.4

Form 13IG / threaded connection



DN		d _G Zoll	i mm	ø D _k mm	S _w mm	L ₃ mm	L ₄ mm	L ₅ mm	weight approx.
8	Rp	1/4"	12	72	30	92	110	75	2.5
10	Rp	3/8"	12	72	30	92	110	75	2.6
15	Rp	1/2"	14	72	30	92	110	75	2.7
20	Rp	3/4"	16	72	30	92	110	75	2.8
25	Rp	1"	18	80	32	107	130	85	3.8
32	Rp	1 1/4"	20	88	33	115	152	100	5.8
40	Rp	1 1/2"	22	96	35	132	175	110	6.4
50	Rp	2"	24	118	42	150	208	128	11.5